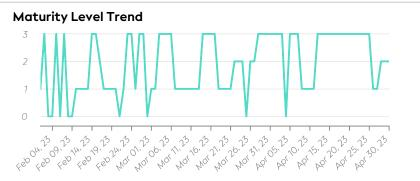
London Stock Exchange

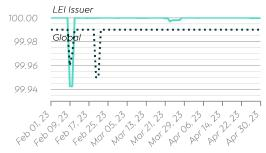
Data Quality Report | April 2023

Summary





Total Data Quality Score Trend

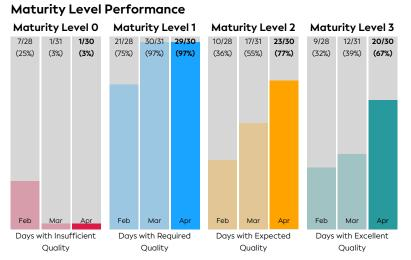


GLEIF

Enabling global identity

Protecting digital trust

Details



Top 5 Failing Checks

Check ID	Avg. Number of Check Failures	Maturity Level	Quality Criterion
<u>C000332</u>	<1 (-)	Required	Integrity
<u>C000182</u>	<1 (-)	Expected	Integrity
<u>C000276</u>	<1 (-13.85%)	Excellent	Provenance
<u>C000346</u>	<1 (-13.85%)	Excellent	Provenance
<u>C000291</u>	<1 (-31.11%)	Expected	Consistency

Data Quality World Map



Data Quality Criteria

Quality Criterion (No. of Checks)	Data Quality Score (DQS) Trend (Feb - Apr)	Avg. DQS	Avg. Number of Check Failures
Accessibility (10)		100.00	0 (0.00%)
Accuracy (9)		100.00	0 (0.00%)
Completeness (7)	V V V	99.99	<1 (<0.01%)
Comprehensiveness (8)	100.00	0 (0.00%)
Consistency (21)		99.99	<1 (<0.01%)
Currency (1)		100.00	0 (0.00%)
Integrity (19)	V	99.99	<1 (<0.01%)
Provenance (9)	V	99.99	<1 (<0.01%)
Representation (6)	V	100.00	0 (0.00%)
Timeliness (2)		100.00	0 (0.00%)
Uniqueness (6)		100.00	0 (0.00%)
Validity (19)	- Max	100.00	0 (0.00%)

Statistics

Totals	Values
Total LEI Records	215,273 (+0.37%)
Active Entities Managed	203,601 (+0.35%)
New Issued LEIs	757 (-17.27%)
Renewed LEIs	4,735 (-27.93%)
Lapsed LEIs	116,701 (+0.62%)
Countries	194 (+/-0.00%)
LEIs with	Values
Parent Relationships	15,233 (+0.24%)
Complete Parent Information	209,159 (+0.36%)
Fund Relationships	14,714 (+1.78%)
Marked Duplicates	Values
Total LEIs	663 (+0.30%)
Total LEIs in Percentage	<1% (-0.06%)
New Marked LEIs	2 (-66.67%)
Challenges	Values
New Challenges	35 (+34.62%)
Closed Challenges	35 (+16.67%)
Closed Challenges with Update	12 (-25.00%)
Avg. Days to Close a Challenge	2 (-32.75%)
Files	Values
No. of Days per Month with CDF-Compliant File Uploads	30 (+/-0.00%)

DISCLAIMER: All figures of this LEI Data Quality Report are derived from these sources: 1) concatenated source files provided by this LEI Issuer 2) daily Data Quality Reports assigned to this LEI Issuer and 3) challenges managed via GLEIF's Challenge Facility by this LEI Issuer. The sources mentioned in 1) to 3) relate to the reporting period in scope. The Data Quality Report are derived from these sources: 1) concatenated source files provided by this LEI Issuer 2) daily Data Quality Reports assigned to this LEI Issuer and 3) challenges managed via GLEIF's Challenge Facility by this LEI Issuer. The sources mentioned in 1) to 3) relate to the reporting period in scope. The Data Quality Rue Setting used for the generation of this information, GLEIF will not be held responsible for any loss, damage, or inconvenience caused by inaccuracy or error within the LEI Data Quality Report. The text and graphic content of the LEI Data Quality Report may be used, printed, and distributed ONLY with the copyright Information displayed (© Copyright Global Legal Entity Identifier Foundation (GLEIF)).