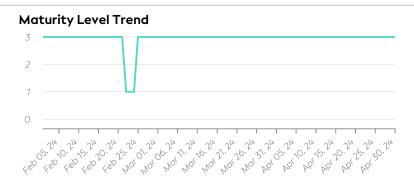
Qatar Credit Bureau

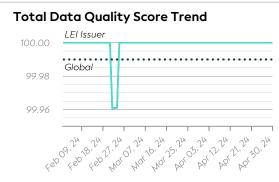
Data Quality Report | April 2024



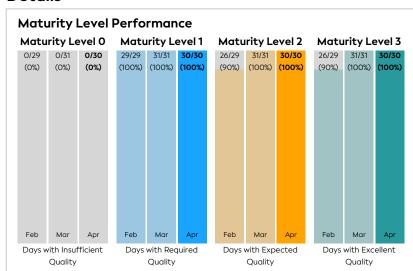
Summary







Details



Top 5 Failing Checks

Check ID	Avg. Number of Check Failures	Maturity Level	Quality Criterion
N/A	- (-)	-	-
<u>N/A</u> <u>N/A</u>	- (-)	-	-
N/A	- (-)	-	-
N/A	- (-)	-	-
N/A	- (-)	-	-

Data Quality World Map



Data Quality Criteria

Quality Criterion (No. of Checks)	Data Quality Score (DQS) Trend (Feb - Apr)	Avg. DQS	Avg. Number of Check Failures
Accessibility (11)		100.00	0 (0.00%)
Accuracy (12)		100.00	0 (0.00%)
Completeness (9)		100.00	0 (0.00%)
Comprehensiveness (10)	100.00	0 (0.00%)
Consistency (23)		100.00	0 (0.00%)
Currency (1)		100.00	0 (0.00%)
Integrity (23)		100.00	0 (0.00%)
Provenance (10)		-	- (-)
Representation (7)		100.00	0 (0.00%)
Timeliness (2)		100.00	0 (0.00%)
Uniqueness (7)		100.00	0 (0.00%)
Validity (27)		100.00	0 (0.00%)

Statistics

Total LEI Records 97 (+2.11%) Active Entities Managed 97 (+2.11%) New Issued LEIs 2 (-50.00%) Renewed LEIs 3 (-72.73%) Lapsed LEIs 5 (+25.00%) Countries 1 (+/-0.00%) LEIs with Values Parent Relationships 18 (+5.88%) Complete Parent Information 97 (+2.11%) Fund Relationships 0 (+/-0.00%) Marked Duplicates Values Total LEIs 0 (+/-0.00%) New Marked LEIs 0 (+/-0.00%) New Marked LEIs 0 (+/-0.00%) Challenges Values New Challenges 0 (+/-0.00%) Closed Challenges 0 (+/-0.00%) Closed Challenges 0 (+/-0.00%) Avg. Days to Close a Challenge - (-) Files Values		
Active Entities Managed 97 (+2.11%) New Issued LEIs 2 (-50.00%) Renewed LEIs 3 (-72.73%) Lapsed LEIs 5 (+25.00%) Countries 1 (+/-0.00%) LEIs with Values Parent Relationships 18 (+5.88%) Complete Parent Information 97 (+2.11%) Fund Relationships 0 (+/-0.00%) Marked Duplicates Values Total LEIs 0 (+/-0.00%) New Marked LEIs 0 (+/-0.00%) New Marked LEIs 0 (+/-0.00%) New Marked LEIs 0 (+/-0.00%) Challenges Values New Challenges 0 (+/-0.00%) Closed Challenges 0 (+/-0.00%) Avg. Days to Close a Challenge - (-) Files Values	Totals	Values
New Issued LEIs 2 (-50.00%) Renewed LEIs 3 (-72.73%) Lapsed LEIs 5 (+25.00%) Countries 1 (+/-0.00%) LEIs with Values Parent Relationships 18 (+5.88%) Complete Parent Information 97 (+2.11%) Fund Relationships 0 (+/-0.00%) Marked Duplicates Values Total LEIs 0 (+/-0.00%) New Marked LEIs 0 (+/-0.00%) New Marked LEIs 0 (+/-0.00%) Challenges Values New Challenges 0 (+/-0.00%) Closed Challenges 0 (+/-0.00%) Closed Challenges with Update 0 (+/-0.00%) Avg. Days to Close a Challenge - (-) Files Values No. of Days per Month with 30 (+/-0.00%)	Total LEI Records	97 (+2.11%)
Renewed LEIs 3 (-72.73%) Lapsed LEIs 5 (+25.00%) Countries 1 (+/-0.00%) LEIs with Values Parent Relationships 18 (+5.88%) Complete Parent Information 97 (+2.11%) Fund Relationships 0 (+/-0.00%) Marked Duplicates Values Total LEIs 0 (+/-0.00%) New Marked LEIs 0 (+/-0.00%) New Marked LEIs 0 (+/-0.00%) New Marked LEIs 0 (+/-0.00%) Challenges Values New Challenges 0 (+/-0.00%) Closed Challenges 0 (+/-0.00%) Closed Challenges 0 (+/-0.00%) Avg. Days to Close a Challenge - (-) Files Values	Active Entities Managed	97 (+2.11%)
Lapsed LEIs 5 (+25.00%) Countries 1 (+/-0.00%) LEIs with Values Parent Relationships 18 (+5.88%) Complete Parent Information 97 (+2.11%) Fund Relationships 0 (+/-0.00%) Marked Duplicates Values Total LEIs 0 (+/-0.00%) New Marked LEIs 0 (+/-0.00%) New Marked LEIs 0 (+/-0.00%) New Marked LEIs 0 (+/-0.00%) Challenges Values New Challenges 0 (+/-0.00%) Closed Challenges 0 (+/-0.00%) Closed Challenges 0 (+/-0.00%) Avg. Days to Close a Challenge - (-) Files Values	New Issued LEIs	2 (-50.00%)
Countries 1 (+/-0.00%) LEIs with Values Parent Relationships 18 (+5.88%) Complete Parent Information 97 (+2.11%) Fund Relationships 0 (+/-0.00%) Marked Duplicates Values Total LEIs 0 (+/-0.00%) New Marked LEIs 0 (+/-0.00%) Challenges Values New Challenges 0 (+/-0.00%) Closed Challenges 0 (+/-0.00%) Closed Challenges 0 (+/-0.00%) Closed Challenges 0 (+/-0.00%) Closed Challenges 0 (+/-0.00%) Files Values No. of Days per Month with 30 (+/-0.00%)	Renewed LEIs	3 (-72.73%)
LEIs with Parent Relationships Complete Parent Information Fund Relationships O (+/-0.00%) Marked Duplicates Total LEIs O (+/-0.00%) New Marked LEIs O (+/-0.00%) New Marked LEIs O (+/-0.00%) Challenges Values New Challenges O (+/-0.00%) Closed Challenges O (+/-0.00%) Avg. Days to Close a Challenge Files Values	Lapsed LEIs	5 (+25.00%)
Parent Relationships Complete Parent Information Fund Relationships O (+/-0.00%) Marked Duplicates Total LEIs O (+/-0.00%) New Marked LEIs O (+/-0.00%) New Marked LEIs O (+/-0.00%) Challenges New Challenges O (+/-0.00%) Closed Challenges Values No. of Days per Month with	Countries	1(+/-0.00%)
Complete Parent Information 97 (+2.11%) Fund Relationships 0 (+/-0.00%) Marked Duplicates Values Total LEIs 0 (+/-0.00%) Total LEIs in Percentage 0% (+/-0.00%) New Marked LEIs 0 (+/-0.00%) Challenges Values New Challenges 0 (+/-0.00%) Closed Challenges 0 (+/-0.00%) Closed Challenges 0 (+/-0.00%) Closed Challenges o (+/-0.00%) Files Values No. of Days per Month with	LEIs with	Values
Fund Relationships O (+/-0.00%) Marked Duplicates Total LEIs O (+/-0.00%) Total LEIs in Percentage O% (+/-0.00%) New Marked LEIs O (+/-0.00%) Challenges Values New Challenges O (+/-0.00%) Closed Challenges O (+/-0.00%) Closed Challenges with Update Avg. Days to Close a Challenge Files Values Values Values	Parent Relationships	18 (+5.88%)
Marked DuplicatesValuesTotal LEIs0 (+/-0.00%)Total LEIs in Percentage0% (+/-0.00%)New Marked LEIs0 (+/-0.00%)ChallengesValuesNew Challenges0 (+/-0.00%)Closed Challenges0 (+/-0.00%)Closed Challenges with Update0 (+/-0.00%)Avg. Days to Close a Challenge- (-)FilesValuesNo. of Days per Month with30 (+/-0.00%)	Complete Parent Information	97 (+2.11%)
Total LEIs O (+/-0.00%) Total LEIs in Percentage New Marked LEIs O (+/-0.00%) Challenges Values New Challenges O (+/-0.00%) Closed Challenges O (+/-0.00%) Closed Challenges O (+/-0.00%) Closed Challenges with Update Avg. Days to Close a Challenge Files Values No. of Days per Month with	Fund Relationships	0 (+/-0.00%)
Total LEIs in Percentage 0% (+/-0.00%) New Marked LEIS 0 (+/-0.00%) Challenges Values New Challenges 0 (+/-0.00%) Closed Challenges 0 (+/-0.00%) Closed Challenges with Update 0 (+/-0.00%) Avg. Days to Close a Challenge - (-) Files Values No. of Days per Month with 30 (+/-0.00%)	Marked Duplicates	Values
New Marked LEIs O (+/-0.00%) Challenges New Challenges O (+/-0.00%) Closed Challenges O (+/-0.00%) Closed Challenges with Update Avg. Days to Close a Challenge Files Values No. of Days per Month with	Total LEIs	0 (+/-0.00%)
Challenges New Challenges O (+/-0.00%) Closed Challenges O (+/-0.00%) Closed Challenges with Update Avg. Days to Close a Challenge Files Values No. of Days per Month with 30 (+/-0.00%)	Total LEIs in Percentage	0% (+/-0.00%)
New Challenges O (+/-0.00%) Closed Challenges O (+/-0.00%) Closed Challenges with Update Avg. Days to Close a Challenge Files Values No. of Days per Month with 30 (+/-0.00%)	New Marked LEIs	0 (+/-0.00%)
Closed Challenges 0 (+/-0.00%) Closed Challenges with Update 0 (+/-0.00%) Avg. Days to Close a Challenge - (-) Files Values No. of Days per Month with 30 (+/-0.00%)	Challenges	Values
Closed Challenges with Update 0 (+/-0.00%) Avg. Days to Close a Challenge - (-) Files Values No. of Days per Month with 30 (+/-0.00%)	New Challenges	0 (+/-0.00%)
Avg. Days to Close a Challenge - (-) Files Values No. of Days per Month with 30 (+/-0.00%)	Closed Challenges	0 (+/-0.00%)
Files Values No. of Days per Month with 30 (+/-0.00%)	Closed Challenges with Update	0 (+/-0.00%)
No. of Days per Month with	Avg. Days to Close a Challenge	- (-)
5()(+/-()()()%	Files	Values
		30 (+/-0.00%)

DISCLAIMER: All figures of this LEI Data Quality Report are derived from these sources: 1) concatenated source files provided by this LEI Issuer 2) daily Data Quality Reports assigned to this LEI Issuer and 3) challenges managed via GLEIF's Challenge Facility by this LEI Issuer. The sources mentioned in 1) to 3) relate to the reporting period in scope. The Data Quality Rule Setting used for the generation of this report includes all Data Quality Checks corresponding version(s) that have been effective throughout the reporting period. While every care has been taken in the compilation of this information, GLEIF will not be held responsible for any loss, damage, or inconvenience caused by inaccuracy or error within the LEI Data Quality Report. The text and graphic content of the LEI Data Quality Report may be used, printed, and distributed ONLY with the copyright information displayed (© Copyright Global Legal Entity Identifier Foundation (GLEIF)).