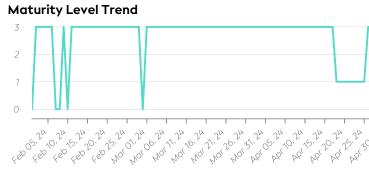
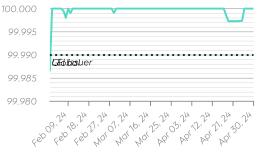
# Nasdaq LEI Data Quality Report | April 2024

# Summary





#### **Total Data Quality Score Trend**

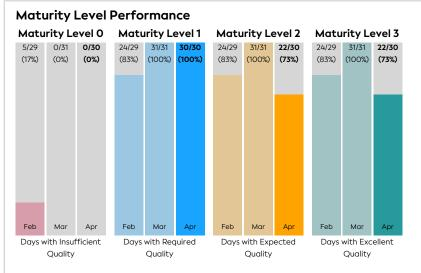


GLEIF

Enabling global identity

Protecting digital trust

## Details



### **Top 5 Failing Checks**

Check ID	Avg. Number of Check Failures	Maturity Level	Quality Criterion
<u>C000180</u>	<1 (-)	Expected	Uniqueness
N/A	- (-)	-	-
N/A	- (-)	-	-
N/A	- (-)	-	-
N/A	- (-)	-	-

#### Data Quality World Map



#### Data Quality Criteria

Quality Criterion (No. of Checks)	Data Quality Score (DQS) Trend (Feb - Apr)	Avg. DQS	Avg. Number of Check Failures
Accessibility (11)		100.00	0 (0.00%)
Accuracy (12)		100.00	0 (0.00%)
Completeness (9)		100.00	0 (0.00%)
Comprehensiveness	(10)	100.00	0 (0.00%)
Consistency (23)		100.00	0 (0.00%)
Currency (1)	V	100.00	0 (0.00%)
Integrity (23)	7	100.00	0 (0.00%)
Provenance (10)		100.00	0 (0.00%)
Representation (7)		100.00	0 (0.00%)
Timeliness (2)		100.00	0 (0.00%)
Uniqueness (7)	$\overline{\mathbf{U}}$	99.69	<1 (<0.01%)
Validity (27)		100.00	0 (0.00%)

# Statistics

Totals	Values
Total LEI Records	2,179 (+18.17%)
Active Entities Managed	2,160 (+18.29%)
New Issued LEIs	86 (+2.38%)
Renewed LEIs	344 (+9.90%)
Lapsed LEIs	463 (+0.87%)
Countries	15 (+25.00%)
LEIs with	Values
Parent Relationships	130 (+10.17%)
Complete Parent Information	2,183 (+18.38%)
Fund Relationships	0 (+/-0.00%)
Marked Duplicates	Values
Total LEIs	3 (+/-0.00%)
Total LEIs in Percentage	<1% (-15.37%)
New Marked LEIs	0 (+/-0.00%)
Challenges	Values
New Challenges	36 (+800.00%)
Closed Challenges	3 (-25.00%)
Closed Challenges with Update	2 (-33.33%)
Avg. Days to Close a Challenge	10 (+158.41%)
Files	Values
No. of Days per Month with CDF-Compliant File Uploads	30 (+6.45%)

DISCLAIMER: All figures of this LEI Data Quality Report are derived from these sources: 1) concatenated source files provided by this LEI Issuer 2) daily Data Quality Reports assigned to this LEI Issuer and 3) challenges managed via GLEIF's Challenge Facility by this LEI Issuer. The sources mentioned in 1) to 3) relate to the reporting period in scope. The Data Quality Report are derived from these sources: 1) concatenated source files provided by this LEI Issuer 2) daily Data Quality Reports assigned to this LEI Issuer and 3) challenges managed via GLEIF's Challenge Facility by this LEI Issuer. The sources mentioned in 1) to 3) relate to the reporting period in scope. The Data Quality Rue Setting used for the generation of this information, GLEIF will not be held responsible for any loss, damage, or inconvenience caused by inaccuracy or error within the LEI Data Quality Report. The text and graphic content of the LEI Data Quality Report may be used, printed, and distributed ONLY with the copyright information displayed (© Copyright Global Legal Entity Identifier Foundation (GLEIF)).