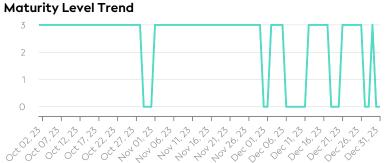
# Unilei Data Quality Report | December 2023

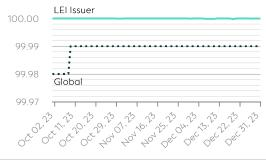


## Summary

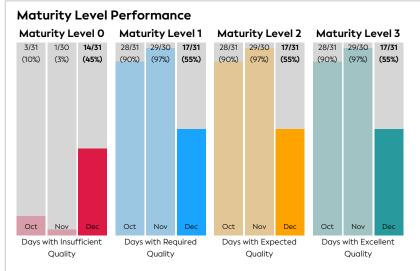




#### **Total Data Quality Score Trend**



## Details



### **Top 5 Failing Checks**

Check ID	Avg. Number of Check Failures	Maturity Level	Quality Criterion
C000146	<1 (> +1,000%)	Required	Validity
<u>N/A</u>	- (-)	-	-
<u>N/A</u>	- (-)	-	-
<u>N/A</u>	- (-)	-	-
N/A	- (-)	_	-

#### Data Quality World Map



### Data Quality Criteria

Quality Criterion (No. of Checks)	Data Quality Score (DQS) Trend (Oct - Dec)	Avg. DQS	Avg. Number of Check Failures
Accessibility (11)		100.00	0 (0.00%)
Accuracy (12)		100.00	0 (0.00%)
Completeness (9)		100.00	0 (0.00%)
Comprehensiveness	(10)	100.00	0 (0.00%)
Consistency (23)		100.00	0 (0.00%)
Currency (1)		100.00	0 (0.00%)
Integrity (23)		100.00	0 (0.00%)
Provenance (10)		100.00	0 (0.00%)
Representation (7)		100.00	0 (0.00%)
Timeliness (2)		100.00	0 (0.00%)
Uniqueness (7)		100.00	0 (0.00%)
Validity (27)		99.99	<1 (<0.01%)

## Statistics

Totals	Values	
Total LEI Records	9,279 (+1.00%)	
Active Entities Managed	9,162 (+0.76%)	
New Issued LEIs	90 (-61.54%)	
Renewed LEIs	690 (+22.56%)	
Lapsed LEIs	270 (+69.81%)	
Countries	7 (+/-0.00%)	
LEIs with	Values	
Parent Relationships	254 (+/-0.00%)	
Complete Parent Information	9,263 (+1.10%)	
Fund Relationships	0 (+/-0.00%)	
Marked Duplicates	Values	
Total LEIs	2 (+/-0.00%)	
Total LEIs in Percentage	<1% (-0.92%)	
New Marked LEIs	0 (+/-0.00%)	
Challenges	Values	
New Challenges	23 (+43.75%)	
Closed Challenges	23 (+43.75%)	
Closed Challenges with Update	17 (+88.89%)	
Avg. Days to Close a Challenge	3 (+374.23%)	
Files	Values	
No. of Days per Month with CDF-Compliant File Uploads	30 (-3.23%)	

DISCLAIMER: All figures of this LEI Data Quality Report are derived from these sources: 1) concatenated source files provided by this LEI Issuer 2) daily Data Quality Reports assigned to this LEI Issuer and 3) challenges managed via GLEIF's Challenge Facility by this LEI Issuer. The sources mentioned in 1) to 3) relate to the reporting period in scope. The Data Quality Report are derived from these sources: 1) concatenated source files provided by this LEI Issuer 2) daily Data Quality Reports assigned to this LEI Issuer and 3) challenges managed via GLEIF's Challenge Facility by this LEI Issuer. The sources mentioned in 1) to 3) relate to the reporting period in scope. The Data Quality Rule Setting used for the generation of this information, GLEIF will not be held responsible for any loss, damage, or inconvenience caused by inaccuracy or error within the LEI Data Quality Report. The text and graphic content of the LEI Data Quality Report may be used, printed, and distributed ONLY with the copyright information displayed (© Copyright Global Legal Entity Identifier Foundation (GLEIF)).