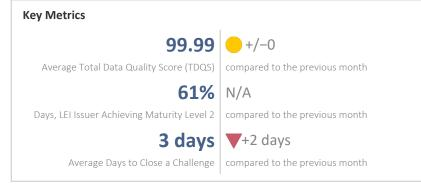
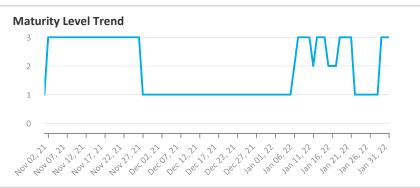
Federal Statistical Office

Data Quality Report | January 2022



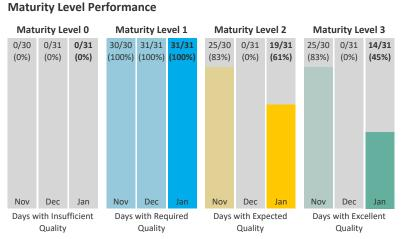
Summary





Total Data Quality Score Trend LEI Issuer 100.00 99.95 99.90 Global 99.85 40429,22 Dec26,22 12123,22 NOV02,22 40412,22 Nov20,22 Dec 08,27 Dec 11,22 12104,22 12132,22 121221

Details



Top 5 Failing Checks

Check ID	Avg. Number of Check Failures	Maturity Level	Quality Criterion
<u>C000309</u>	<1 (+133.26%)	Excellent	Accuracy
<u>C000243</u>	<1 (-83.87%)	Expected	Completeness
<u>C000253</u>	<1 (-55.56%)	Expected	Consistency
<u>C000289</u>	<1 (-)	Expected	Completeness
<u>C000343</u>	<1 (-)	Expected	Comprehensiveness

Data Quality World Map



Data Quality Criteria

Quality Criterion (No. of Checks)	Data Quality Score (DQS) Trend (Nov - Jan)	Avg. DQS	Avg. Number of Check Failures
Accessibility (5)		100.00	0 (0.00%)
Accuracy (8)		99.99	<1 (<0.01%)
Completeness (6)		99.99	<1 (<0.01%)
Comprehensiveness (6)	V	99.79	<1 (<0.01%)
Consistency (17)		99.99	<1 (<0.01%)
Currency (1)		100.00	0 (0.00%)
Integrity (21)		100.00	0 (0.00%)
Provenance (3)		100.00	0 (0.00%)
Representation (6)		100.00	0 (0.00%)
Uniqueness (5)		100.00	0 (0.00%)
Validity (14)		100.00	0 (0.00%)

Statistics

Totals	Values		
Total LEI Records	8,023 (+0.49%)		
Active Entities Managed	7,612 (+0.30%)		
New Issued LEIs	39 (-9.30%)		
Renewed LEIs	444 (-33.23%)		
Lapsed LEIs	1,663 (+2.65%)		
Countries	2 (+/-0.00%)		
Relationship Information	Values		
LEIs with Relationships	430 (+/-0.00%)		
LEIs with Complete Parent Information	7,421 (+0.35%)		
Marked Duplicates	Values		
Total LEIs	21 (+/-0.00%)		
Total LEIs in Percentage	<1% (-0.49%)		
New Marked LEIs	0 (+/-0.00%)		
Challenges	Values		
New Challenges	2 (+/-0.00%)		
Closed Challenges	3 (+200.00%)		
Closed Challenges with Update	1 (-)		
Avg. Days to Close a Challenge	3 (+182.24%)		
Files	Values		
No. of Days per Month with CDF-Compliant File Uploads	31 (+/-0.00%)		

DISCLAIMER: All figures of this LEI Data Quality Report are derived from these sources: 1) concatenated source files provided by this LEI Issuer 2) daily Data Quality Reports assigned to this LEI Issuer and 3) challenges managed via GLEIF's Challenge Facility by this LEI Issuer. The sources mentioned in 1) to 3) relate to the reporting period in scope. The Data Quality Rule Setting used for the generation of this information of this report includes all Data Quality Checks corresponding version(s) that have been effective throughout the reporting period. While every care has been taken in the compilation of this information, GLEIF will not be held responsible for any loss, damage, or inconvenience caused by inaccuracy or error within the LEI Data Quality Report. The text and graphic content of the LEI Data Quality Report may be used, printed, and distributed ONLY with the copyright Information displayed (© Copyright Global Legal Entity Identifier Foundation (GLEIF)).