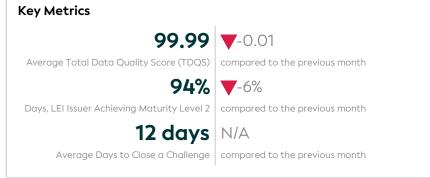
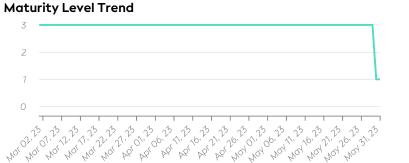
## Japan Exchange Group/ Tokyo Stock Exchange (JPX/TSE)

Data Quality Report | May 2023




## Summary





# LEI Issuer Clabed



## Details

#### **Maturity Level Performance** Maturity Level 0 Maturity Level 1 Maturity Level 2 Maturity Level 3 0/31 0/30 0/31 31/31 30/30 31/31 30/30 29/31 31/31 30/30 29/31 31/31 (0%) (0%) (0%) (100%) (100%) (100%) (100%) (100%) (100%) (100%) (94%) (94%) Mar Ap May Apr Mai Apr Mar Apr Days with Insufficient Days with Required Days with Expected Days with Excellent Quality Quality Quality Quality

### **Top 5 Failing Checks**

Check ID	Avg. Number of Check Failures	Maturity Level	Quality Criterion
<u>C000335</u>	2 (-)	Excellent	Representation
<u>C000257</u>	<1 (-)	Expected	Uniqueness
C000258	<1 (-)	Expected	Uniqueness
<u>N/A</u>	- (-)	-	-
N/A	- (-)	_	-

## Data Quality World Map



## Data Quality Criteria

Quality Criterion (No. of Checks)	Data Quality Score (DQS) Trend (Mar - May)	Avg. DQS	Avg. Number of Check Failures
Accessibility (10)		100.00	0 (0.00%)
Accuracy (9)		100.00	0 (0.00%)
Completeness (7)		100.00	0 (0.00%)
Comprehensiveness (8	)	100.00	0 (0.00%)
Consistency (21)		100.00	0 (0.00%)
Currency (1)		100.00	0 (0.00%)
Integrity (19)		100.00	0 (0.00%)
Provenance (9)		100.00	0 (0.00%)
Representation (6)	[	99.99	1 (<0.01%)
Timeliness (2)		100.00	0 (0.00%)
Uniqueness (6)	[	99.99	<1 (<0.01%)
Validity (19)		100.00	0 (0.00%)

## Statistics

Totals	Values
Total LEI Records	13,528 (+0.80%)
Active Entities Managed	9,660 (+0.67%)
New Issued LEIs	108 (+30.12%)
Renewed LEIs	498 (+12.67%)
Lapsed LEIs	386 (+1.85%)
Countries	13 (+/-0.00%)
LEIs with	Values
Parent Relationships	278 (+0.72%)
Complete Parent Information	12,562 (+0.87%)
Fund Relationships	7,460 (+0.65%)
Marked Duplicates	Values
Total LEIs	2 (+/-0.00%)
Total LEIs in Percentage	<1% (-0.67%)
New Marked LEIs	0 (+/-0.00%)
Challenges	Values
New Challenges	2 (-)
Closed Challenges	1(-)
Closed Challenges with Update	0 (+/-0.00%)
Avg. Days to Close a Challenge	12 (-)
Files	Values
No. of Days per Month with CDF-Compliant File Uploads	31 (+/-0.00%)

DISCLAIMER: All figures of this LEI Data Quality Report are derived from these sources: 1) concatenated source files provided by this LEI Issuer 2) daily Data Quality Reports assigned to this LEI Issuer and 3) challenges managed via GLEIF's Challenge Facility by this LEI Issuer. The sources mentioned in 1) to 3) relate to the reporting period in scope. The Data Quality Rule Setting used for the generation of this report includes all Data Quality Checks corresponding version(s) that have been effective throughout the reporting period. While every care has been taken in the compilation of this information, GLEIF will not be held responsible for any loss, damage, or inconvenience caused by inaccuracy or error within the LEI Data Quality Report. The text and graphic content of the LEI Data Quality Report may be used, printed, and distributed ONLY with the copyright information displayed (© Copyright Global Legal Entity Identifier Foundation (GLEIF)).