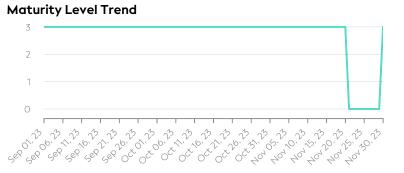
Strate

Data Quality Report | November 2023

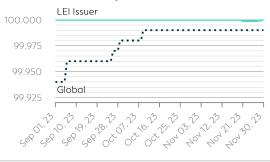


Summary

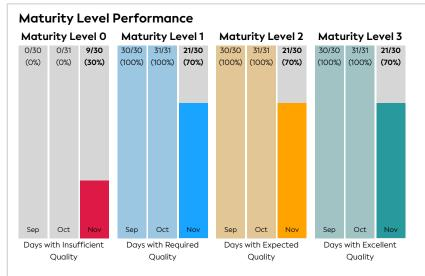




Total Data Quality Score Trend



Details



Top 5 Failing Checks

Check ID	Avg. Number of Check Failures	Maturity Level	Quality Criterion
<u>C000343</u>	<1 (-)	Required	Comprehensiveness
<u>C000245</u>	<1 (-)	Required	Consistency
<u>C000300</u>	<1 (-)	Required	Completeness
<u>N/A</u>	- (-)	-	-
N/A	- (-)	-	-

Data Quality World Map



Data Quality Criteria

	Data Quality Score (DQS) Trend (Sep - Nov)	Avg. DQS	Avg. Number of Check Failures
Accessibility (11)		100.00	0 (0.00%)
Accuracy (12)		100.00	0 (0.00%)
Completeness (9)		99.99	<1 (<0.01%)
Comprehensiveness (10)	99.99	<1 (<0.01%)
Consistency (23)		99.99	<1 (<0.01%)
Currency (1)		100.00	0 (0.00%)
Integrity (23)		100.00	0 (0.00%)
Provenance (10)		100.00	0 (0.00%)
Representation (7)		100.00	0 (0.00%)
Timeliness (2)		100.00	0 (0.00%)
Uniqueness (7)		100.00	0 (0.00%)
Validity (27)		100.00	0 (0.00%)

Statistics

Totals	Values
Total LEI Records	900 (+1.93%)
Active Entities Managed	879 (+1.85%)
New Issued LEIs	13 (+85.71%)
Renewed LEIs	17 (-45.16%)
Lapsed LEIs	423 (+1.68%)
Countries	1(+/-0.00%)
LEIs with	Values
Parent Relationships	218 (+0.46%)
Complete Parent Information	900 (+1.93%)
Fund Relationships	138 (+10.40%)
Marked Duplicates	Values
Total LEIs	0 (+/-0.00%)
Total LEIs in Percentage	0% (+/-0.00%)
New Marked LEIs	0 (+/-0.00%)
Challenges	Values
New Challenges	1 (-66.67%)
Closed Challenges	2 (-60.00%)
Closed Challenges with Update	0 (-100.00%)
Avg. Days to Close a Challenge	9 (-21.18%)
Files	Values
No. of Days per Month with CDF-Compliant File Uploads	30 (+3.23%)

DISCLAIMER: All figures of this LEI Data Quality Report are derived from these sources: 1) concatenated source files provided by this LEI Issuer 2) daily Data Quality Reports assigned to this LEI Issuer and 3) challenges managed via GLEIF's Challenge Facility by this LEI Issuer. The sources mentioned in 1) to 3) relate to the reporting period in scope. The Data Quality Rule Setting used for the generation of this report includes all Data Quality Checks corresponding version(s) that have been effective throughout the reporting period. While every care has been taken in the compilation of this information, GLEIF will not be held responsible for any loss, damage, or inconvenience caused by inaccuracy or error within the LEI Data Quality Report. The text and graphic content of the LEI Data Quality Report may be used, printed, and distributed ONLY with the copyright information displayed (© Copyright Global Legal Entity Identifier Foundation (GLEIF)).