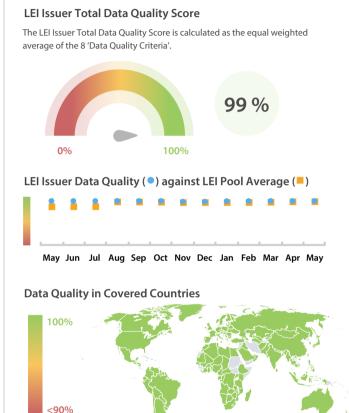
Bloomberg Finance LP (Bloomberg) | Data Quality Report | May 2018



Data Quality Scores

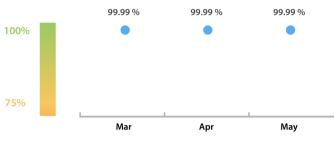


Top 5 Failing Checks

	# Failed Records	Check description	
<u>C000243</u>	22	this LEI must not have any parent RR record and m	
<u>C000180</u>	16	There is no repetition of the same LEI code with a	
<u>C000247</u>	14	for each of these parent LEI codes there must at lea	
<u>C000263</u>	1	they must be managed by the same LOU that man	
<u>N/A</u>	N/A	N/A	

LEI Issuer Total Data Quality Score Trend

Progress achieved with regard to the continuous optimization of the data quality based on the LEI Issuer Total Data Quality Score.

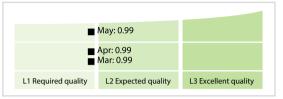


Data Quality Criteria	May	Apr	# Checks	# Failed Records
Accuracy	100.00 %	100.00 %	7	0 (0 %)
Completeness	99.95 %	99.96 %	1	22 (0.04 %)
Comprehensiveness	100.00 %	100.00 %	2	0 (0 %)
Consistency	99.99 %	100.00 %	16	15 (0.02 %)
Currency	100.00 %	100.00 %	1	0 (0 %)
Integrity	100.00 %	100.00 %	15	0 (0 %)
Uniqueness	99.97 %	100.00 %	1	16 (0.02 %)
Validity	100.00 %	100.00 %	15	0 (0 %)

The Data Quality criteria is expected to contain 12 dimensions. Currently a subset of 8 criteria is implemented, to the detriment of the score, as they are averaged on all of them. This is expected to change, on a nonfixed timeline, to include all 12 dimensions.

DISCLAIMER: All figures of this LEI Data Quality Report are derived from these sources: 1) Global Legal Entity Identifier Foundation (GLEIF) Concatenated end-of-month files for all months mentioned in this report and 2) the Data Quality Reports for the reported month based on the LEI-Data-Quality-Check Specification v2.0.2. While every care has been taken in the compilation of this information, GLEIF will not be held responsible for any loss, damage or inconvenience caused as a result of inaccuracy or error within the LEI Data Quality Report. The text and graphic content of the LEI Data Quality Report may be used, printed and distributed ONLY with the copyright information displayed (© Copyright Global Legal Entity Identifier Foundation (GLEIF)).

Quality Maturity Level



Statistics

Totals	Values		
Managed LEIs	53,682 (+4.55 %)		
Active entities managed	53,679 (+4.55 %)		
Inactive entities managed	3 (+50.00 %		
Covered countries	196 (+1.03 %)		
New lapsed LEIs *	75 (> 100 %)		
Level 2 Info	Values		
LEIs with LEI parent relationships	3,076 (+3.36 %)		
LEIs with complete parent information	53,514 (+4.54 %)		
Duplicates	Values		
Total LEIs marked as duplicate **	30 (+/-0 %		
Duplicate percentage of managed LEIs	< 1 % (-4.35 %)		
Challenges	Values		
Challenges this month	9 (-82.69 %)		
Duplicates found this month	1 (-66.66 %)		
Updates to entity information this month	3 (-93.02 %)		
Files	Values		
No. of days per month with CDF- compliant file uploads	31 / 31 (+/-0 %)		

* Please see our Business Report <u>www.gleif.org/business-reports</u> for detailed information around lapsed LEIs.

** RegistrationStatus = DUPLICATE